

Certificate of Analysis

Plk4, active

Expression System:(Recombinant enzyme expressed in Sf21 insect cells)Catalog Numbers:16-026, 16-026-K, 16-026MParent Lot Number:230518

Product Description

N-Terminal 6His-tagged, recombinant, human Plk4 amino acids 1-273 expressed by baculovirus in Sf21 insect cells. Purified using immobilized metal affinity chromatography and autoactivated in vitro with ATP. Molecular Weight = 35 kDa.

Purity

92% by SDS-PAGE and Coomassie blue staining.

Specific Activity

Parent lot# 230518: 167 U/mg, where one unit of Plk4 activity is defined as 1 nmol phosphate incorporated into 2 mg/ml Casein per minute at 30°C with a final ATP concentration of 100 μ M.

Formulation

0.63 mg/ml of enzyme in 50 mM Tris/HCl pH 7.5, 300 mM NaCl, 0.1 mM EGTA, 0.03% Brij-35, 270 mM sucrose, 1 mM benzamidine, 0.2 mM PMSF, 0.1% 2-mercaptoethanol. Frozen solution.

Storage and Stability

On receipt of material store at -70°C. Unopened reagent is stable for a minimum of 1 year from date of shipment when stored at recommended storage temperature. Avoid repeat freeze/thaw cycles. For maximum recovery of product, centrifuge original vial prior to removing the cap.

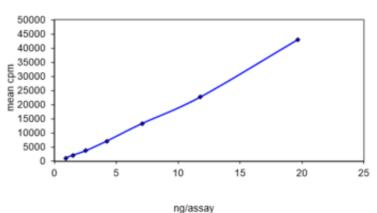
Handling Recommendations

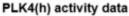
Rapidly thaw the vial under cold water and immediately place on ice. Aliquot unused material into pre-chilled micro-centrifuge tubes and immediately snap-freeze the vials in liquid nitrogen prior to re-storage at -70°C.

Quality Control Testing

Kinase Assay:

0.9–19.7 ng of this lot of enzyme phosphorylated 2 mg/ml Casein in a radiometric kinase assay. Assay background was subtracted from the actual counts to yield the results shown below.



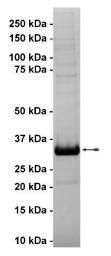




DiscoverX

MS Tryptic Fingerprint: Confirmed identity as Plk4, active with the translated sequence.

SDS-PAGE and Coomassie Stain: Purity was assessed by SDS-PAGE and Coomassie blue staining using 3 µg of Plk4, active.



The data presented in this document apply to the parent lot shown above and to all pack sizes derived from subsequent vialling runs of this parent lot. An alphabetical suffix after the parent lot number is used to denote each vialling run.

Sequence Information

Protein	Human Plk4
Tags	N-Terminal 6His
Native sequence	M31 of the recombinant protein is equivalent to M1 of human Plk4
Accession number	GenBank NM_014264.2 The recombinant protein contains the amino acid substitution S34T with reference to GenBank NM_014264.2. S34T is reported in the GenBank ESTs AL705839, BI829311, BQ440730 & CD643996.

For Research Use Only

Unless otherwise stated in our catalogue or other company documentation accompanying the product(s), our products are intended for research use only and are not to be used for any other purpose, which includes but is not limited to, unauthorized commercial uses, in vitro diagnostic uses, ex vivo or in vivo therapeutic uses or any type of consumption or application to humans or animals.

Ordering: +1.510.979.1415 option 4 or e-mail CustomerServiceDRX@eurofins.com Technical support: +1.510.979.1415 option 5 or e-mail DRX_SupportUS@eurofinsUS.com General product information: www.discoverx.com